PROCALCITONIN (PCT) ASSAY

Dual Vial Liquid Stable

Diazyme Laboratories, Inc. introduces the first homogeneous FDA 510k cleared PCT assay for use on validated clinical chemistry analyzers thereby eliminating the need for high priced dedicated instrumentation. Diazyme's PCT assay is a cost effective latex enhanced immunoturbidimetric methodology which utilizes multiple monoclonal antibodies for enhanced assay sensitivity and specificity. In a recent multicenter study, the performance of the Diazyme PCT method was found to be aligned with the VIDAS[®] B•R•A•H•M•S PCT™ Assay.¹

DIAZYME PCT ASSAY ADVANTAGES

- Fast test results (10 minutes) for a rapid turnaround time
- · Low sample volume required
- Wide range of instrument parameters available for facilitating and simplifying implementation
- Liquid stable reagent kit, calibrator and control sets offered separately
- Liquid stable format requires no reagent preparation saving time and reducing sample handling


REGULATORY STATUS

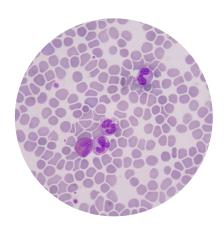
510(k) Cleared

Œ

Health Canada Registered







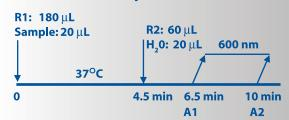


ASSAY SPECIFICATIONS

Method	Latex Enhanced Immunoturbidimetric
Sample Type & Volume	• Serum • Plasma - EDTA - Li-heparin Sample Volume 20 µL
Method Comparison	Regular Regression: N = 219 y-intercept = -0.225 Slope = 1.041 R ² = 0.9837 Sample Range = 0.21 - 51.26 ng/mL
Linear Range	Up to 52 ng/mL
LOB LOD LOQ	0.06 ng/mL 0.16 ng/mL 0.20 ng/mL*
Calibration Levels	6-Point Calibration
Reagent On-Board Stability	Opened: Four weeks on board analyzer

*Results below 0.20 ng/mL are reported as < 0.20 ng/mL

PCT Assay Procedure**



**Analyzer Dependent

For a list of validated parameters please contact Diazyme technical support at 858-455-4768 or email support@diazyme.com

1. Dipalo, Mariella, Lorena Guido, Gianmatteo Micca, Salvatore Pittalis, Massimo Locatelli, Andrea Motta, Vincenza Bianchi, Tiziana Callegari, Rosalia Aloe, Giorgio Da Rin, and Giuseppe Lippi. "Multicenter Comparison of Automated Procalcitonin Immunoassays." Practical Laboratory Medicine 2 (2015): 22-28. Web.

ASSAY PRECISION

The precision of the Diazyme PCT Assay was evaluated according to CLSI EP5-A2 guideline. In the study, six serum samples and 2 levels of serum based controls were tested in duplicate per run, 2 runs per day for 20 days using three lots of the reagents. The results of the within-run, between-run, between-day, between-lot, and total CV% for three lots of the reagent combined are listed in the following table (N=240):

INTERNAL PRECISION

Sample	Mean ng/mL	Within-Run SD/CV%	Between-Run SD/CV%	Between-Day SD/CV%	Between-lot SD/CV%	Total SD/CV%
S1	0.27	0.034 / 12.3%	0.027 / 10.0%	0.019 / 6.9%	0.047 / 17.3%	0.047 / 17.3%
S2	0.48	0.035 / 7.3%	0.033 / 6.8%	0.031 / 6.4%	0.057 / 11.8%	0.057 / 11.9%
S3	1.80	0.062 / 3.4%	0.032 / 1.8%	0.059 / 3.2%	0.09 / 5.0%	0.091 / 5.0%
S4	5.30	0.085 / 1.6%	0.140 / 2.6%	0.130 / 2.5%	0.21 / 3.9%	0.209 / 4.0%
S5	23.56	0.058 / 2.5%	0.482 / 2.0%	0.891 / 3.8%	1.20 / 5.1%	1.168 / 5.0%
S6	47.65	0.069 / 1.5%	0.712 / 1.5%	0.657 / 1.4%	1.18 / 2.5%	1.196 / 2.5%
Con 1	1.16	0.046 / 4.0%	0.038 / 3.3%	0.031 / 2.7%	0.07 / 5.8%	0.068 / 5.8%
Con 2	18.30	0.477 / 2.6%	0.126 / 0.7%	0.751 / 4.1%	0.88 / 4.8%	0.899 / 4.9%

ASSAY INTERFERENCE

The following substances normally present in the samples produced less than 10 deviation when tested at levels equal to the concentrations listed below.

Interference Substances	Concentration	Interference Substances	Concentration
Ascorbic acid	129 mg/dL	Albumin	4 g/dL
Free Bilirubin	30 mg/dL	Human Calcitonin	60 ng/mL
Bilirubin Conjugated	30 mg/dL	Human Katacalcin	10 ng/mL
Hemoglobin	750 mg/dL	Human alpha-CGRP	10 μg/mL
Triglyceride	750 mg/dL	Human beta-CGRP	10 μg/mL
Rheumatoid Factor	75 IU/mL	Human Anti-mouse IgG (HAMA)	350 ng/mL

The following therapeutic drugs showed no significant interference ($< \pm 10\%$) up to the concentrations summarized below.

Tested Drugs	Concentration	Tested Drugs	Concentration
Imipenem	0.5 mg/mL	unfractionated Heparin	16,000 U/L
Cefotaxime	180 mg/dL	Furosemide	4 mg/dL
Noradrenalin	4 μg/mL	Vancomycin	3 mg/mL
Dobutamine	22.4 μg/mL	Dopamine	26 mg/dL

*PRODUCT INFORMATION

Diazyme PCT Assay is a latex particle enhanced immunoturbidimetric method intended for the quantitative determination of PCT in human serum, EDTA or lithium heparin plasma. Measurement of PCT in conjunction with other laboratory findings and clinical assessments aids in the risk assessment of critically ill patients on their first day of ICU admission for progression to severe sepsis and septic shock.

The Diazyme PCT assay is not indicated to be used as an aid in decision making on antibiotic therapy for patients.

Please refer to product package insert (IFU) for product use details.

DIAZYME LABORATORIES, INC.

12889 Gregg Court, Poway, CA 92064 PO Box 85608, San Diego, CA 92186 Tel: 858-455-4768 888-DIAZYME www.diazyme.com sales@diazyme.com

DIAZYME EUROPE GMBH

Zum Windkanal 21, 01109 Dresden, Deutschland Tel. +49 (0) 351 886 3300 Fax +49 (0) 351 886 3366 sales@diazyme.de

SHANGHAI DIAZYME CO., LTD.

Room 201,1011 Halei Road, Zhangjiang Hi-tech Park Shanghai, 201203, People's Republic of China Tel: 086-21-51320668 Fax: 086-21-51320663 www.lanyuanbio.com service@lanyuanbio.com



DZ062 (10/2017) MK099 Rev. H